STAIN REMOVAL

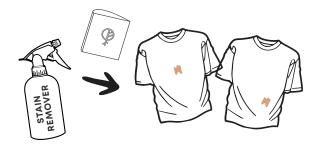
0

SPOT TREAT STAINS BEFORE WASHING

• Spot treat with Laundry Bar or Stain Remover then wash as normal

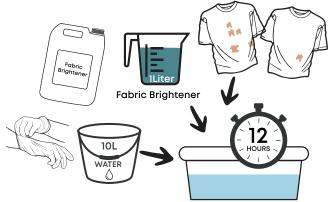
GROUNDED

 For maximum stain removal, treat on both sides of stained fabric before washing



PRE-SOAK (IF HEAVILY SOILED) - FABRIC BRIGHTENER

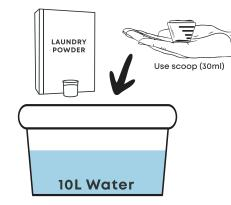
- Add 1L of Fabric Brightener for every 10L of water
- Soak overnight (12 Hours)
- Use gloves
- Wash as normal



HANDWASH

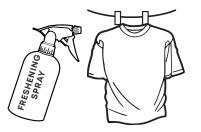
) Wash

- Add 30ml of Laundry Powder in 10L water
- Swirl with hand until milky and a bit foamy then add clothes.
- Use the Laundry Bar for any additional stain removal
- To boost your cleaning, add 60ml of Fabric Brightener for every 10L of water



DRYING & FRESHENING

- Wring clothes out from **Softener** rinse
- Hang clothes to dry
- Shake Freshening Spray
- Spray liberally to add a light fragrance to clothes



HANDWASH LAUNDRY GUIDE WITH FABRIC BRIGHTENER

- 2) Rinse & Soften
- Add 120ml of Fabric Softener to a fresh basin with 10L of water
- Wring clothes from washing basin
- Add to Softener basin, swirl, wring, and hang
- For large loads, rinse first with water, then do softener rinse



LAUNDRY DOSAGE

Load Size	Powder Measurements	Brightener Measurements	Softener Measurements
6 - 10kg	30g	60ml	120ml
10 - 15kg	60g	120ml	240ml
16+kg	90g	240ml	240ml